











Breakthrough technologies, cutting-edge acoustic design, the highest quality, precision-engineered, customised components and materials – X210 is the flagship of the Xcellence series and the epitome of audio perfection. What are you waiting for?...

KEY FEATURES

TRANSDUCER TECHNOLOGY

Two-way line array active speaker system composed by two 2.5-inch voice coil, neodymium magnet, 10" loudspeakers and three 1.75-inch PEN diaphragm neodymium drivers coupled to a 120° x 7° exclusive high performance waveguide.

AMPLIFICATION

Each X210 line array system is constructed in multiples of two modules: one active unit X210A, which includes the amplification and the digital signal processor (DSP) and one passive unit X210P, which is driven by the X210A.

3rd generation Class D built-in amplifier with a total power of 3000 W, controlled by a dedicated DSP.

90% efficiency amplifier SMPS (switching mode power supply), allowing maximum power delivery with minimum consumption in an extremely low-weight and reduced size.

Rear connections and control panel with LCD screen to display the different settings, presets and adjustments done by the user. A capacitive keyboard guarantees the reliability of the system even under humidity and extreme weather conditions.

Exclusive and unique Overvoltage Protection which continuously monitors line voltage and instantly disconnects the system if the line voltage exceeds the maximum permissible level.

DSP & CONTROL

Internal DSP with all necessary signal processing (crossovers, EQs, delay, limiters, gain control, mute) as well as several useful presets to adjust X210 to different requirements.

Ethernet connection and full wireless control. The system can be monitored from any spot in the room.

DSPStudio® control software capable of adjusting and setting-up even the finest details and monitoring key parameters of the amplifier: input and output levels, clip limiter activation, amplifier temperature and network connection status.

DESIGN & ACCESSORIES

Several accessories allow easy flying. Inter-cabinet connection is set via front-mounted fix linking plates and angles are set via rear-mounted adjustable plates.

Ergonomic handles for an easy and comfortable transport.

Baltic birch plywood cabinet with Polyurea® coating, offering maximum reliability and strength for touring as well as for high demanding applications. ΠE

٨V







TECHNICAL FEATURES

SYSTEM

2x 10" LINE ARRAY

	TECHNICAETEATORES	
DSP STUDIO CONTROL APP FOR IPAD & WINDOWS	Amplifier (program power)	2400 W (LF) + 600 W (HF) – Class D Bi-amplified
	Input sensitivity	8 dBu - 1.94 V
WITH CWK-D	Input Impedance	20 kΩ Balanced
	Mains	Universal Switch Mode Power Supply 85-265 V / 45-65 Hz
	Average current draw	3.8 A (Heavy duty musical program)
EXCLUSIVE HIGH PERFORMANCE WAVEGUIDE	SPL (1 m)	134 dB continuous, 137 dB peak
	Built-in DSP	48 bit
	AD/DA converters	24 bit – 96 kHz
LIGHT NEODYMIUM COMPONENTS	Presets	LFXTEND / COMPACT / NEARFLD / LONGTHRW / STACK2 + 23 configurable user memories
	Crossover frequency	1k1Hz
	Frequency response (-10 dB)	70 Hz – 18 kHz
> 250 V OVERVOLTAGE PROTECTION	Components LF HF	2x 10" neodymium woofers (2.5" voice coil) 3x 1.75" PEN diaphragm neodymium drivers
	Directivity (HxV)	120° x 7°
MULTIPLE PRESETS AVAILABLE	Directivity factor (Q)	64
	Directivity index (DI)	18 dB
	Weight	37 kg (X210A) / 33 kg (X210P)
HIGH RESISTANT POLYUREA® PAINT	Dimensions (HxWxD)	314 x 764 x 574 mm
	Finish	Multilayer baltic birch plywood with high resistant black Polyurea \circledast coating
	Grille	1.5 mm steel with grey micro-foam cloth
	Rigging	Stainless-steel integrated rigging bars
ACCESSORIES FOR EASY INSTALLATIONS	Connectors	1x XLR input / 1x XLR link / 1x AC PowerCon input / 1x AC PowerCon link / 1x EtherCon RJ45 input / 1x EtherCon RJ45 link



SIDE VIEW







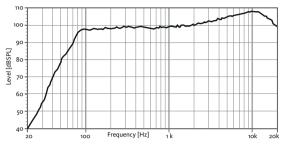




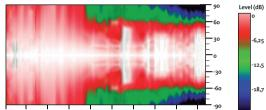
FREQUENCY RESPONSE 1w/1m (LFXTEND PRESET) ONE CABINET



6,25 12,5 18,7

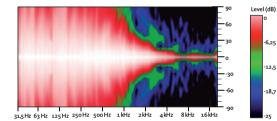


HORIZONTAL COVERAGE

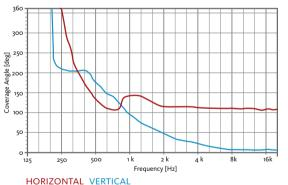


31,5Hz 63Hz 125Hz 250Hz 500Hz 1kHz 2kHz 4kHz 8kHz 16kHz

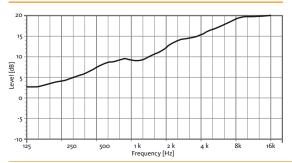
VERTICAL COVERAGE



HORIZONTAL & VERTICAL BEAMWIDTH (-6dB point)



DIRECTIVITY INDEX (DI)







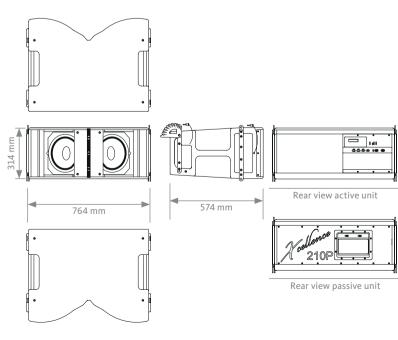


X210A ACTIVE MODEL

X210P PASSIVE MODEL

CONNECTION PANEL

CAD DRAWING SCHEME



XCELLENCE ARRAY



2x 10" LINE ARRAY SYSTEM

Kellence



ACCESSORIES



DSP STUDIO CONTROL SOFTWARE



The application utilises a bespoke control protocol that supports Wi-Fi connectivity (control over IP).

It allows to address the ethernet-enabled amp and DSP modules in the Xcellence series cabinets, affording the user visual feedback on amplifier status and the ability to edit processor values from any spot in the venue.

You can edit parameters such as crossover frequency, gain (per way and separately mutable), limiter, polarity, delay, five custom parametric EQs or an array of filter shapes, can all be adjusted in fine detail, with several elements controllable at the same time using grouping functions.

The app also provides comprehensive information about input and output levels, heat-sink temperature, clip and protection indicators.

