15" TWO-WAY ACTIVE FULL-RANGE SPEAKER SYSTEM









LIGHT NEODYMIUM COMPONENTS



LONG THROW



VERSATILE SYSTEM MAIN PA & STAGE MONITOR



MULTIPLE PRESETS AVAILABLE



HIGH RESISTANCE POLYUREA PAINT®



ACCESSORIES FOR EASY INSTALLATIONS

Surprising definition meets power! A main PA and stage monitor system with accurately designed components. The 60° x 50° constant directivity horn makes it ideal for long coverage.

KEY FEATURES

TRANSDUCERS TECHNOLOGY

Two-way full range active speaker system composed by one direct radiating 3-inch voice coil, neodymium magnet 15" loudspeaker and one 1,75-inch voice coil diameter, 1,4-inch exit, PM4 diaphragm compression driver loaded to a 60° x 50° dispersion horn.

AMPLIFICATION

 $1500\ W$ 3rd generation Class D built-in amplifier controlled by a dedicated DSP.

90% efficiency amplifier SMPS (switching mode power supply), allowing maximum power delivery with minimum consumption in an extremely low-weight and reduced size.

Rear connections and control panel with LCD screen to display the different settings, presets, volume and adjustments done by the user. Our SensitiveTouch® capacitive sensor keypad guarantees the reliability of the system even under humidity and extreme weather conditions.

Connectors are placed on an inclined plane to effectively protect them against rain or moisture.

Double PowerCon® (input & link).

DSP & CONTROL

Internal DSP with all necessary signal processing (crossovers, EQ's, delay, limiter, gain control, mute, input dynamic compressor) as well as several useful presets to adjust N15 to different requirements.

The on-screen output power display and the front NITID backlight help to easy monitor the system. The backlight can be switched on or off, or set to indicate when the system is limiting.

ALC (Adaptative Loudness Compensation) to improve the listening experience when the cabinet is used at low musical levels.

ECO Mode available.

5-band EQ menu with five parametric equalizers.

DESIGN & ACCESSORIES

Ergonomic handles for an easy handling.

Trapeziodal shape for PA or stage monitor application.

2mm speaker grille with black mesh, exclusively designed with an optimum perforation gradient and attractive appearance.

Multilayer birch plywood cabinet with Polyurea® coating, offering maximum reliability and strength for touring as well as for high demanding applications.

M8 rigging points for easy flying.

35mm diameter pole mount socket mounted on the bottom side, for a standard tripod.

Protective rubber profiles.

www.amateaudio.com DATA SHEET 1/4



15" TWO-WAY ACTIVE FULL-RANGE SPEAKER SYSTEM





TECHNICAL FEATURES

Amplifier (program)	1000 W (LF) + 500 W (HF) Class D Bi-amplified
Input Sensitivity	8 dBu – 1.94 V
Input Impedance	20 kΩ Balanced
Maximum input level	20 dBu
Mains	Universal Switch Mode Power Supply 85-265 V / 45-65 Hz
Average current draw	2.1 A (Heavy duty musical program)
SPL (1 m)	130 dB continuous musical program, 133 dB peak
Built-in DSP	48-bit processing unit. Includes factory presets
AD/DA converters	24 bit – 48 kHz
Standby mode consumption	< 5 W
Adjustable delay line	118 ms / 40 m
Crossover frequency	1k2 Hz
Frequency response (-10 dB)	45 Hz - 19 kHz
Components	15" neodymium woofer (3" voice coil) 1,75" PM4 diaphragm compression driver
Directivity (HxV)	60° x 50°
Directivity factor (Q)	20
Directivity Index (DI)	13 dB
Weight	29.6 kg
Dimensions (HxWxD)	733 x 435 x 473 mm
Finish	Multilayer birch plywood with high resistant black Polyurea [®] coating and protective rubber profiles.
Grille	2 mm steel with black acoustic mesh
Rigging	M8 points
Connectors	1 x XLR input / 1x XLR link / 1x AC PowerCon [®] input / 1x AC PowerCon [®] link



CONTROL PANEL

Our latest digital signal processing (DSP) is integrated with 3rd generation Class D amplification and operated via our dedicated SensitiveTouch™ keypad technology. With no mechanical components or moving parts, the SensitiveTouch™ capacitive sensor keypad is highly responsive, weatherproof and durable compared with conventional electronic controls and effectively failsafe. With the SensitiveTouch™ keypad and display, you can set-up the N15 in just seconds.



TOP VIEW



BOTTOM VIEW



SIDE VIEW



FRONT VIEW



REAR VIEW

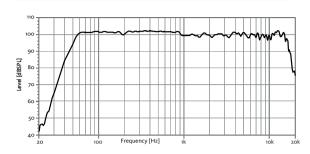


15" TWO-WAY ACTIVE FULL-RANGE SPEAKER SYSTEM

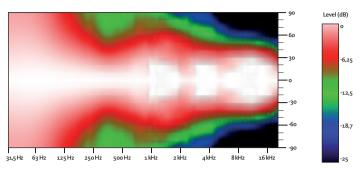




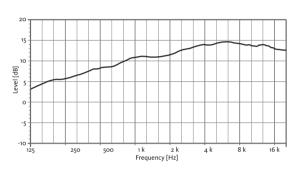
FREQUENCY RESPONSE 1w/1m (FLAT PRESET)



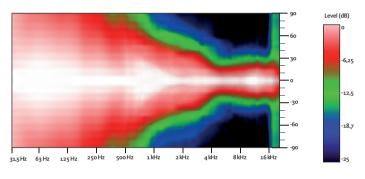
HORIZONTAL COVERAGE



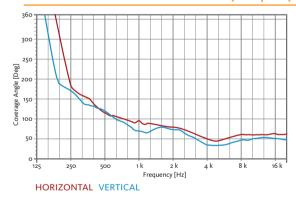
DIRECTIVITY INDEX (DI)



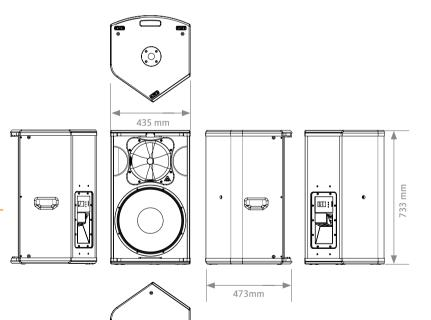
VERTICAL COVERAGE



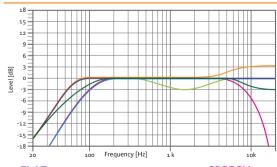
HORIZONTAL & VERTICAL BEAMWIDTH (-6dB point)



CAD DRAWING SCHEME



BUILT-IN PRESETS



FLAT Flat response

NEARFIELD

-3 dB mid frequencies (400 Hz – 4 kHz)

LONGTHROW

+3 dB high frequencies

SPEECH HPF 100 Hz

LPF 8 kHz

MONITOR

Stage monitor use

XOVER HPF 100 Hz



15" TWO-WAY ACTIVE FULL-RANGE SPEAKER SYSTEM





ACCESSORIES

FLIGHT CASE

FC-N15

for two units of N15



WALL MOUNT BRACKET

UB-L



FLYING BAR

HR-L



WALL-MOUNT BRACKET

SP-WHR



FLYING BAR WITH HOOK

HR-L/GT



TELESCOPIC DISTANCE ROD

SP-CRTL

ø: 35 mm Lenght: 55 cm ~ 90 cm Thread: M20



SAFETY SLING

SC-15



M8 RIGGING EYEBOLT

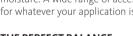
ACR-M8



DISCOVER NÍTID

UNIQUE DESIGN

Distinguishing details include the speaker grille, exclusively designed for an attractive appearance, maximum protection, and with the best perforation coefficient in the market, for improved sound quality. The Polyurea® finish offers durable protection for the birch-ply cabinet, and electronic circuits and controls are smartly protected against moisture. A wide range of accessories is provided for whatever your application is.



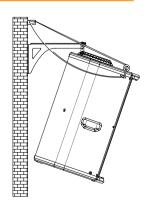
THE PERFECT BALANCE

NÍTID series is the culmination of an intensive program of research, development and optimization, to achieve the greatest possible power and performance from the most compact sized cabinet. Every aspect of its form factor has resulted from examination and consideration of optimum acoustic response, ergonomics, construction and appearance.



HORIZONTAL WALL-MOUNT UB-L + SC-15

VERTICAL WALL-MOUNT SP-WHR + SC-15



VERTICAL COLUMN-MOUNT HR-I + SC-15



VERTICAL TRUSS-MOUNT HR-L/GT + SC-15



AMAZING PERFORMANCE

The integrated 'plug & play' active power and control system includes DSP presets for rapid setup and amazing sound, and the comprehensive control interface includes instantly recallable presets for setting up the **NÍTID** in just a few seconds. The accurate match between transducers, DSP and amplifiers provide a fully optimized system for the most demanding applications.



MAR 2022 © Amate Audio S.L. Terrassa - Barcelona - SPAIN