

10" TWO-WAY ACTIVE FULL-RANGE SPEAKER SYSTEM







ASYMMETRICAL DISPERSION HORN



VERSATILE SYSTEM MAIN PA & STAGE MONITOR



MULTIPLE PRESETS AVAILABLE



HIGH RESISTANCE POLYUREA® PAINT



ACCESSORIES FOR EASY INSTALLATIONS

Outstanding low weight and size to power ratio. 600 W in a reduced 10" two way biamplified system format tears down any excuse to obtain a "big" sound in a small package.

KEY FEATURES

TRANSDUCERS TECHNOLOGY

Two-way full range active speaker system composed by one direct radiating 2,5-inch voice coil, neodymium magnet 10" loudspeaker and one 1,4-inch voice coil diameter, PETP diaphragm compression driver loaded to an asymmetrical rotational horn (50° to 100° x 55° dispersion).

níTiD

A

AMPLIFICATION

600 W 3rd generation Class D built-in amplifier controlled by a dedicated DSP.

90% efficiency amplifier SMPS (switching mode power supply), allowing maximum power delivery with minimum consumption in an extremely low-weight and reduced size.

Rear connections and control panel with LCD screen to display the different settings, presets, volume and adjustments done by the user. Our SensitiveTouch® capacitive sensor keypad guarantees the reliability of the system even under humidity and extreme weather conditions.

Double PowerCon® (input & link).

DSP & CONTROL

Internal DSP with all necessary signal processing (crossovers, EQ's, delay, limiter, gain control, mute, input dynamic compressor) as well as several useful presets to adjust N10 to different requirements.

The on-screen output power display and the front NITID backlight help to easy monitor the system. The backlight can be switched on or off, or set to indicate when the system is limiting.

ALC (Adaptative Loudness Compensation) to improve the listening experience when the cabinet is used at low musical levels.

ECO Mode available.

5-band EQ menu with five parametric equalizers.

DESIGN & ACCESSORIES

Ergonomic handles for an easy handling.

Trapeziodal shape for PA or stage monitor application.

2mm speaker grille with black mesh, exclusively designed with an optimum perforation gradient and attractive appearance.

Multilayer birch plywood cabinet with Polyurea® coating, offering maximum reliability and strength for touring as well as for high demanding applications.

M8 rigging points for easy flying.

35mm diameter pole mount socket mounted on the bottom side, for a standard tripod.

Protective rubber profiles.





10" TWO-WAY ACTIVE FULL-RANGE SPEAKER SYSTEM

TECHNICAL FEATURES

Amplifier (program)	500 W (LF) + 100 W (HF) Class D Bi-amplified
Input Sensitivity	8 dBu - 1.94 V
Input Impedance	20 kΩ Balanced
Maximum input level	20 dBu
Mains	Universal Switch Mode Power Supply 85-265 V / 45-65 Hz
Average current draw	0.7 A (Heavy duty musical program)
SPL (1 m)	125 dB continuous musical program, 128 dB peak
Built-in DSP	48-bit processing unit. Includes factory presets
AD/DA converters	24 bit – 48 kHz
Standby mode consumption	< 5 W
Adjustable delay line	118 ms / 40 m
Crossover frequency	2k4 Hz
Frequency response (-10 dB)	54 Hz – 19 kHz
•	10" neodymium woofer (2.5" voice coil) 1.4" PETP diaphragm compression driver
Directivity (HxV)	50° to 100° x 55°
Directivity factor (Q)	12.6
Directivity Index (DI)	11 dB
Weight	14.5 kg
Dimensions (HxWxD)	543 x 310 x 335 mm
Finish	Multilayer birch plywood with high resistant black Polyurea® coating and protective rubber profiles
Grille	2 mm steel with black acoustic mesh
Rigging	M8 points
Connectors	1x XLR input / 1x XLR link / 1x AC PowerCon $^{\textcircled{R}}$ input / 1x AC PowerCon $^{\textcircled{R}}$ link



CONTROL PANEL

Our latest digital signal processing (DSP) is integrated with 3rd generation Class D amplification and operated via our dedicated SensitiveTouch[™] keypad technology. With no mechanical components or moving parts, the SensitiveTouch[™] capacitive sensor keypad is highly responsive, weatherproof and durable compared with conventional electronic controls and effectively failsafe. With the SensitiveTouch™ keypad and display, you can set-up the N10 in just seconds.



TOP VIEW



BOTTOM VIEW







SIDE VIEW

FRONT VIEW

REAR VIEW



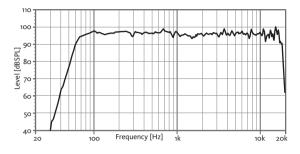


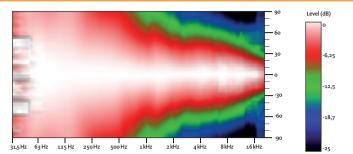
10" TWO-WAY ACTIVE FULL-RANGE SPEAKER SYSTEM



FREQUENCY RESPONSE 1w/1m (FLAT PRESET)

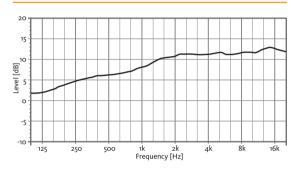






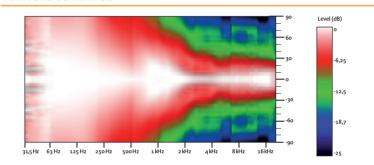
DIRECTIVITY INDEX (DI)

360

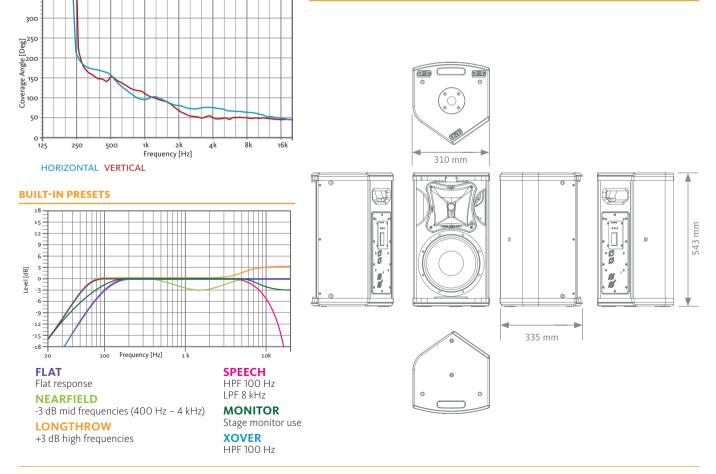


HORIZONTAL & VERTICAL BEAMWIDTH (-6dB point)

VERTICAL COVERAGE



CAD DRAWING SCHEME

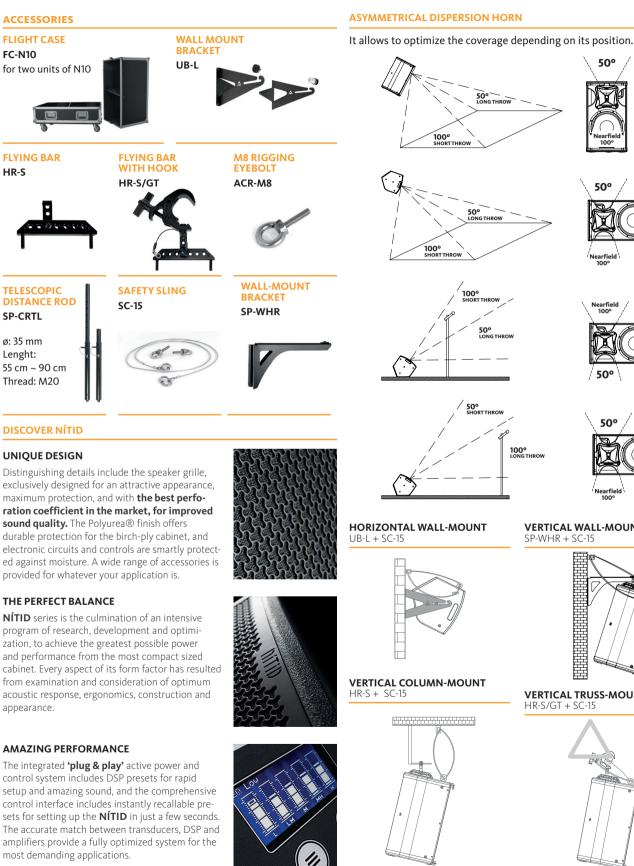


NÍTID



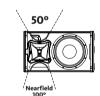
10" TWO-WAY ACTIVE FULL-RANGE SPEAKER SYSTEM







50°



VERTICAL WALL-MOUNT SP-WHR + SC-15



VERTICAL TRUSS-MOUNT HR-S/GT + SC-15



www.amateaudio.com